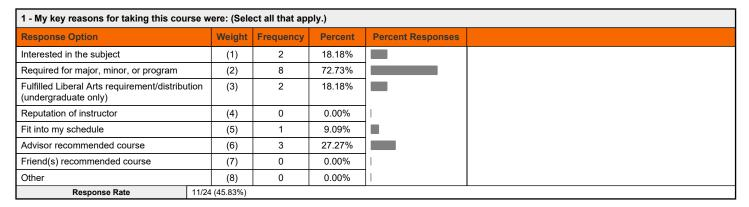


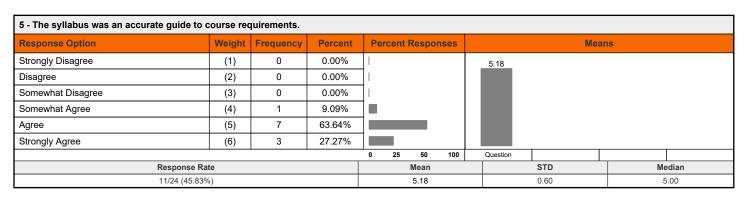
Course: 13296.1221: MAT.295.M012.FALL21.Calculus I



2 - If you selected 'other' as a key rea	- If you selected 'other' as a key reason, please comment.								
Response Rate	Response Rate 0/24 (0%)								

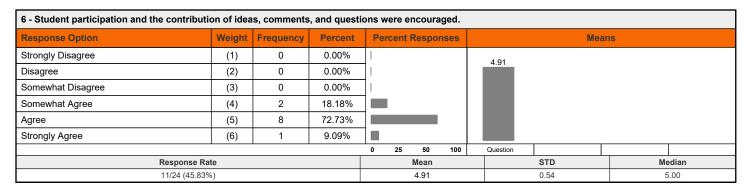
3 - For this course, on average, I spent th	e following	time, outside	of synchro	nous or in-	person cl	ass se	ssions, on o	ourse work:			
Response Option	Weight	Frequency	Percent	Percent Responses Means							
0 hours per week	(1)	0	0.00%	1							
1-3 hours per week	(2)	2	18.18%								
4-6 hours per week	(3)	6	54.55%				3.09				
7-10 hours per week	(4)	3	27.27%								
11-15 hours per week	(5)	0	0.00%]							
More than 15 hours per week	(6)	0	0.00%]							
	•	•		0 25	50	100	Question				
Response		Mean				STD	Median				
11/24 (45.8		3.09 0.70					3	3.00			

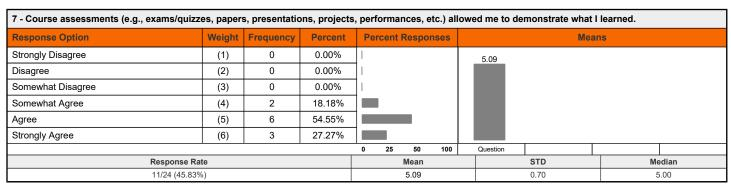
4 - I feel that I performed to my potential in	I - I feel that I performed to my potential in this course.											
Response Option	Weight	Frequency	Percent	Pe	rcent	Respoi	nses			Mea	ins	
Strongly Disagree	(1)	0	0.00%	I								
Disagree	(2)	1	9.09%					_	4.27			
Somewhat Disagree	(3)	2	18.18%		1							
Somewhat Agree	(4)	2	18.18%		1							
Agree	(5)	5	45.45%			1						
Strongly Agree	(6)	1	9.09%									
	•			0	25	50	100		Question			
Response Rate						Mean				STD	Me	edian
11/24 (45.83%)				4.27				1.19			Ę	5.00



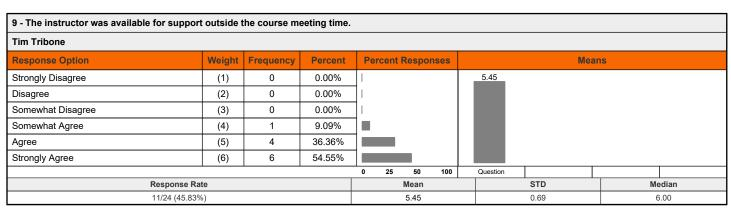


Course: 13296.1221: MAT.295.M012.FALL21.Calculus I



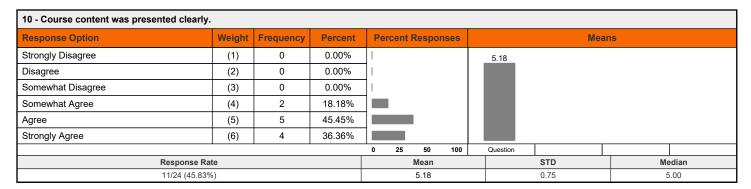


8 - I received helpful feedback from the ins	8 - I received helpful feedback from the instructor to guide my progress in this course.											
Response Option	Weight	Frequency	Percent	Per	cent F	Respor	ises		Mea	ns		
Strongly Disagree	(1)	0	0.00%	1				5.36				
Disagree	(2)	0	0.00%	1								
Somewhat Disagree	(3)	0	0.00%	1								
Somewhat Agree	(4)	1	9.09%									
Agree	(5)	5	45.45%									
Strongly Agree	(6)	5	45.45%									
				0	25	50	100	Question				
Response Ra	ite					Mean			STD	Median		
11/24 (45.839	%)					5.36			0.67	5.00		





Course: 13296.1221: MAT.295.M012.FALL21.Calculus I



11 - Summary and emphasis of important	11 - Summary and emphasis of important points in class was effective.											
Response Option	Weight	Frequency	Percent	Perc	ent R	Respon	ses		Mea	ıns		
Strongly Disagree	(1)	0	0.00%	1				5.27				
Disagree	(2)	0	0.00%	1								
Somewhat Disagree	(3)	0	0.00%	1								
Somewhat Agree	(4)	2	18.18%									
Agree	(5)	4	36.36%									
Strongly Agree	(6)	5	45.45%									
				0	25	50	100	Question				
Response R	ate				ı	Mean			STD	Me	edian	
11/24 (45.83				5.27			0.79		5.00			

12 - Class time was effectively utilized.											
Response Option	Weight	Frequency	Percent	Per	rcent I	Respoi	nses		Mea	ns	
Strongly Disagree	(1)	0	0.00%	1				5.36			
Disagree	(2)	0	0.00%	1							
Somewhat Disagree	(3)	0	0.00%	1							
Somewhat Agree	(4)	1	9.09%								
Agree	(5)	5	45.45%								
Strongly Agree	(6)	5	45.45%								
	•			0	25	50	100	Question			
Response Ra	te					Mean			STD	Median	
11/24 (45.83%	6)					5.36			0.67	5.00	

13 - Lectures kept me engaged i	3 - Lectures kept me engaged in course topics.												
Response Option	Weight	Frequency	Percent	Perce	nt Resp	onses		Mea	ns				
Strongly Disagree	(1)	0	0.00%	1			5.09						
Disagree	(2)	0	0.00%	1									
Somewhat Disagree	(3)	0	0.00%	1									
Somewhat Agree	(4)	3	27.27%										
Agree	(5)	4	36.36%										
Strongly Agree	(6)	4	36.36%										
	·			0 2	5 50	100	Question						
F			Mean			STD	Media	ın					
11/24 (45.83%)					5.09 0.83								



Course: 13296.1221: MAT.295.M012.FALL21.Calculus I

Instructor: Tim Tribone *

Response Rate: 11/24 (45.83 %)

14 - Overall, how would you rate to	ne effectiveness of	this instruct	or's teachin	g?								
Tim Tribone												
Response Option	Weight	Frequency	Percent	Percen	t Respoi	nses		Mea	ins			
Poor	(1)	0	0.00%	1			4.55					
Adequate	(2)	0	0.00%									
Good	(3)	1	9.09%									
Very Good	(4)	3	27.27%									
Excellent	(5)	7	63.64%									
				0 25	50	100	Question					
Res	Response Rate Mean STD Median											
11/	11/24 (45.83%) 4.55 0.69 5.00											

15 - Please leave any additional comments.

Response Rate

- The teacher's explanation of the course content is very detailed. I &can easily understand every step of each question.
- Mr Tribone was my favorite teacher this semester. He was always super helpful and overall just a nice person.

5/24 (20.83%)

- Professor Tribone always helps not only me but also every students when we confuse to solve problems. I really appreciate to teach from basic skills.
- He was a fantastic teacher, and I would love to have him as my instructor for calculus 2 if that is possible.
- · Great class. The professor taught better than any math class I have had thus far.

16 - How was this course accessible and inclusive of diverse groups?

Response Rate

5/24 (20.83%)

- The rate of teaching is properly. Teacher will leave plenty of time to help these students who are not yet understand the class content.
- I don't know I didn't pay attention to that, I was just focused on learning the math.
- Um I don't really understand this question... It was a math class; I don't really know how to explain it past that. Like everyone in the course had taken the necessary prerequisites to do well so yea.
- Yes
- It was a really nicely planned course, I think that it was really easily understandable.

17 - Describe when you were most engaged, excited, and involved as a learner in this course.

Response Rate

6/24 (25%)

- In the recitation part. We are able to exert what we learn to solve the problem sheets.
- When we would work on packets of practice problem I was able to see what types of problems I was expected to know for quizzes or exams. I was also able to get good feedback and get help with the problems I did not understand.
- Probably during the derivative unit, because I did really well then.
- I mean I love math... so, like basically everything in this course excited me and was engaging. I really like doing the problems and learning the new concepts and principles, as well as reviewing them later and being able to demonstrate what I learned.
- Lectures
- I think that the recitation periods were really engaging, as it gave us the most time to just work on different problems.

18 - Describe when you were most distanced, disengaged, and uninvolved as a learner in this course.

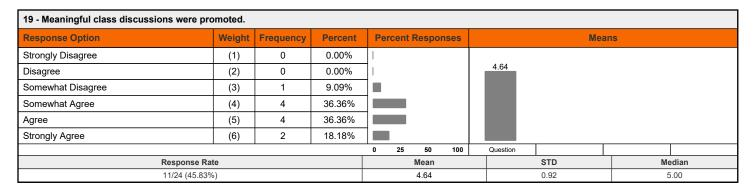
Response Rate

5/24 (20.83%)

- When the exam result is released and I found I did the mistake that I shouldn't have.
- During the unit before right now, but I wasn't any of those things listed above, it was just difficult.
- I mean I don't like tests, but I love math so don't think there was any particular time in which I was "distanced, disengaged, or uninvolved".
- None
- The lectures are usually pretty uninvolved, however that is to be expected since it's lecture, but the recitation makes up for it in my opinion.



Course: 13296.1221: MAT.295.M012.FALL21.Calculus I



20 - I was comfortable asking quest	20 - I was comfortable asking questions in this class.												
Response Option	Weight	Frequency	Percent	Percent	Respor	ises		Mea	ns				
Strongly Disagree	(1)	0	0.00%	1			5.09						
Disagree	(2)	0	0.00%]									
Somewhat Disagree	(3)	0	0.00%]									
Somewhat Agree	(4)	2	18.18%										
Agree	(5)	6	54.55%										
Strongly Agree	(6)	3	27.27%										
				0 25	50	100	Question						
Resp	onse Rate				Mean			STD	Me	dian			
11/2		5.09 0.70				5.	.00						

21 - My learning and success in this course were important to my instructor.											
Response Option	Weight	Frequency	Percent	Percent Respon	ises		Mea	ns			
Strongly Disagree	(1)	0	0.00%	1		5.27					
Disagree	(2)	0	0.00%								
Somewhat Disagree	(3)	0	0.00%	1							
Somewhat Agree	(4)	1	9.09%								
Agree	(5)	6	54.55%								
Strongly Agree	(6)	4	36.36%								
	•			0 25 50	100	Question					
Response Ra	te			Mean			STD	Median			
11/24 (45.83%	6)			5.27			0.65	5.00			